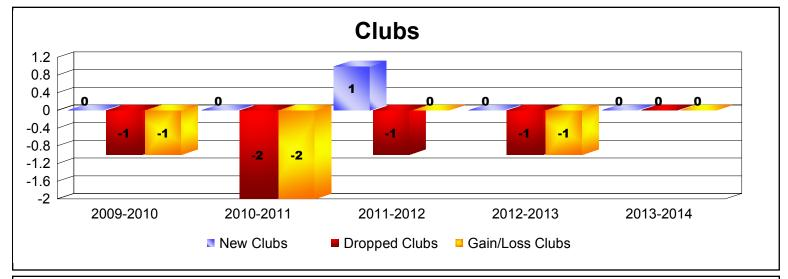
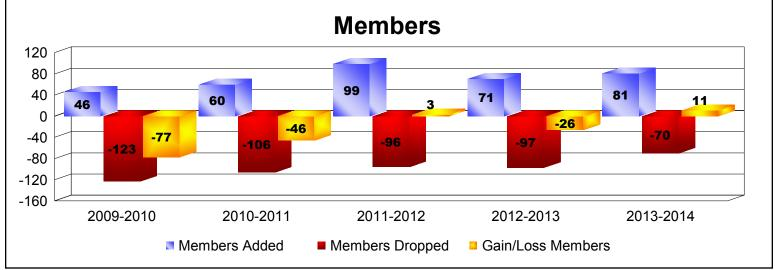
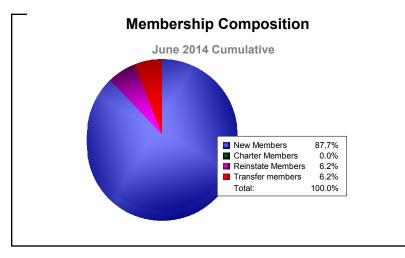
District 13 H

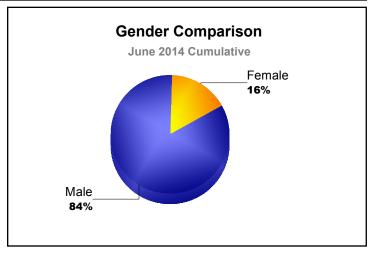
As of June 2014 Cumulative

Year	New Clubs	Dropped Clubs	Gain/ Loss Clubs	New Members	Charter Members	Reinstate Members	Transfer Members	Total Member Added	Total Members Dropped	Gain/ Loss Members
2009-2010	0	-1	-1	42	0	1	3	46	-123	-77
2010-2011	0	-2	-2	54	0	3	3	60	-106	-46
2011-2012	1	-1	0	63	28	2	6	99	-96	3
2012-2013	0	-1	-1	64	0	4	3	71	-97	-26
2013-2014	0	0	0	71	0	5	5	81	-70	11
Average	0	-1	-1	59	6	3	4	71	-98	-27









MBR0065 Page 1 of 1 9/2/2014 12:32:05PM